

Glass-panelled safes



Resistance: Grade I according to EN 1143-1 IMP certified

Description

Ceritified safes with glass-panelled main door.

Outside dimensions (H x W x D mm) 1500 x 550 x 450 Inner dimensions (H x W x D mm) 1450 x 500 x 340 Weight (kg) 183

Body: multi-walled body **Door:** multi-walled door with burglarproof glass panel **P7B Locking:** 4-way locking bolt system incl. overlapping profile on the hinge side

Basic equipment

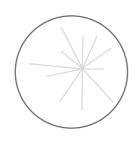
Lock: high security key lock I class VdS/IMP with two keys (95 mm) or Stellar Basic electronic lock Boltwork handle: handle, protruding 60mm Hinges: External Door opening angle: 180° Mounting holes: 1 hole in the bottom, 1 in the rear wall (not drilled)

m





Glass-panelled safes



Burglar-proof glass class P7B according to EN 14449 norm


The **P7B** class burglar-proof glass used in the safes is characterized by exceptional resistance to mechanical damage.

It is a type of laminated glass, which breaks in the event of an impact, but the glass pieces remain in place, thus protecting against injury.

It is designed to withstand as many as **seventy blows from a hammer and axe weighing 2 kg**, with an impact energy of up to **350 J**.

In addition, **P7B** glass offers **high resistance to break-ins**, effectively replacing traditional trussing made of steel bars with diameters up to **Ø16 mm**. Thanks to these properties, glass **P7B** provides excellent protection in situations where protection against mechanical attacks and intrusions is important.







Glass-panelled safes

Sublimation colour on request





RGB LED lighting

The safe equipped with **RGB LED** lighting with the possibility to voice control (via Alexa, Google Assistant). Due to the app there is an easy and quick method for changing the light colour (approx. 16 milion colours to be chosen).

NOTE: For proper operation of the device, we need a smartphone or tablet, installed LEDVANCE SMART+ WIFI application and internet connection.

RGB LED lighting requires an external power supply. Cable outlet is located in the right wall, in the lower rear corner.



Lock options



Stellar Basic

electronic lock

key lock



















MAPLE



OAK



Stellar Business electronic lock



B 90 electronic lock










with shelf and weapon holders







56410.01

Outside dimensions HxWxD (mm)	1500 x 550 x 450	
Inner dimensions HxWxD (mm)	1450 x 500 x 340	
Weight	183 kg	
Amount of weapon holders (pcs.):		
- on rail with magnet, 55 mm	3+3+3	
Amount of shelves (pcs.):		
- movable at the top of the safe	1	
Partition wall	-	
Lock type	key lock	Stellar Basic
		electronic lock
Colour		
- outside	RAL 9011	
- inside	RAL 9010	







56410.02S

Outside dimensions HxWxD (mm)	1500 x 550 x 450	
Inner dimensions HxWxD (mm)	1450 x 500 x 340	
Weight	183 kg	
Amount of weapon holders (pcs.):		
- on rail with magnet, 55 mm	3+3+3	
Amount of shelves (pcs.):		
- movable at the top of the safe	1	
Partition wall	-	
Lock type	key lock	Stellar Basic
		electronic lock
Colour		
- outside	nut sublimation	
- inside	brown laquer	



Against surcharge



key lock



Stellar Basic



Stellar Business electronic lock



B 90 electro onic lock



Stellar Business electronic lock

key lock



Stellar Basic electronic lock

Against surcharge



Stellar Business electronic lock



B 90 electronic lock



Stellar Business electronic lock





^{Model} 56410.5X

with partition wall, movable shelves and waepon holders





	56410.51	56410.52
Outside dimensions HxWxD (mm)	1500 x 550 x 450	
Inner dimensions HxWxD (mm)	1450 x 500 x 340	
Weight	194 kg	
Amount of weapon holders (pcs.):		
- on rail with magnet, 55 mm	3+3	
Amount of shelves (pcs.):		
- movable at the top of the safe	1	
- movable on the left of the safe	3	
Partition wall	\checkmark	
Lock type	key lock	Stellar Basic
		electronic lock
Colour		
- outside	RAL 9011	
- inside	RAL 9010	







56410.51S 56410.52S

Outside dimensions HxWxD (mm)	1500 x 550 x 450	
Inner dimensions HxWxD (mm)	1450 x 500 x 340	
Weight	194 kg	
Amount of weapon holders (pcs.):		
- on rail with magnet, 55 mm	3+3	
Amount of shelves (pcs.):		
- movable at the top of the safe	1 3	
- movable on the left of the safe		
Partition wall	\checkmark	
Lock type	key lock	Stellar Basic
		electronic lock
Colour		
- outside	nut sublimation	
- inside	brown laquer	





LIGHTING



key lock



Stellar Basic

Against surcharge



Stellar Business



nic lock



Stellar Business electronic lock

key lock



Stellar Basic electronic lock

Against surcharge



Stellar Business electronic lock



B 90 electronic lock



Stellar Business electronic lock









56412.01

Outside dimensions HxWxD (mm)	1500 x 550 x 450	
Inner dimensions HxWxD (mm)	1450 x 500 x 340	
Weight	183 kg	
Amount of glass shelves (pcs.):	3	
Partition wall	-	
Lock type	key lock	Stellar Basic
		electronic lock
Colour		
- outside	RAL 9011	
- inside	RAL 9010	





1





56412.02S

Outside dimensions HxWxD (mm)	1500 x 550 x 450	
Inner dimensions HxWxD (mm)	1450 x 500 x 340	
Weight	183 kg	
Amount of glass shelves (pcs.):	3	
Partition wall	-	
Lock type	key lock	Stellar Basic
		electronic lock
Colour		
- outside	nut sublimation	
- inside	brown laquer	



Lock options Standard

Lock options Standard

key lock

Stellar Basic electronic lock





Stellar Basic electronic lock

Against surcharge



key lock



Stellar Basic electronic lock



Stellar Business electronic lock



B 90 electronic lock



Stellar Business electronic lock

key lock



Stellar Basic electronic lock

Against surcharge



Stellar Business electronic lock



B 90 electronic lock



Stellar Business electronic lock



weapon partition holders wall

Outside dimensions HxWxD (mm) Inner dimensions HxWxD (mm)

Amount of weapon holders (pcs.): - on rail with magnet, 55 mm

Amount of glass shelves (pcs.):

glass shelves

Weight

Colour

Partition wall Lock type

- outside

- inside



with glass shelves, partition wall and weapon holders









56412.51S 56412.52S

Outside dimensions HxWxD (mm)	1500 x 550 x 450	
Inner dimensions HxWxD (mm)	1450 x 500 x 340	
Weight	194 kg	
Amount of weapon holders (pcs.):		
- on rail with magnet, 55 mm	3	
Amount of glass shelves (pcs.):	4	
Partition wall	\checkmark	
Lock type	key lock	Stellar Basic
		electronic lock
Colour		
- outside	nut sublimation	
- inside	brown laquer	

56412.51

key lock

56412.52

Stellar Basic electronic lock

1500 x 550 x 450

1450 x 500 x 340

194 kg

3

4

RAL 9011

RAL 9010



Lock options Standard

key lock

Stellar Basic





Stellar Basic electronic lock





key lock



Stellar Basic

Against surcharge



Stellar Business



B 90 onic lock



Stellar Business electronic lock

key lock



Stellar Basic electronic lock

Against surcharge



Stellar Business electronic lock



B 90 electronic lock



Stellar Business electronic lock